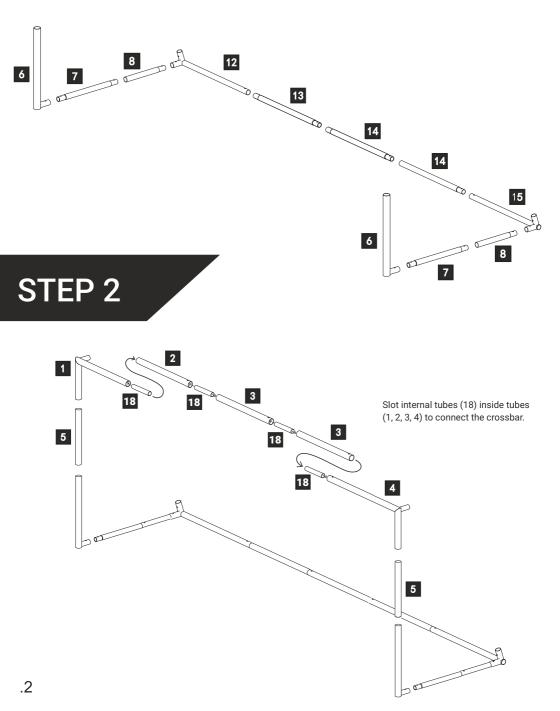


GOT AN ISSUE? DON'T RETURN TO THE STORE

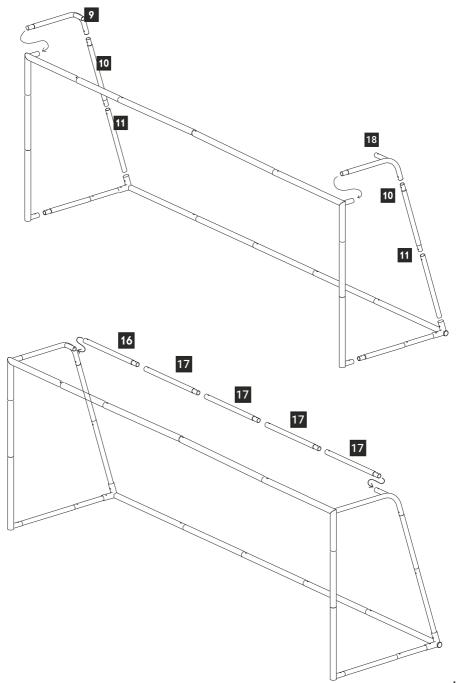
please contact us instead: support@quickplaysport.com

STEP 1

FRAME ASSEMBLY



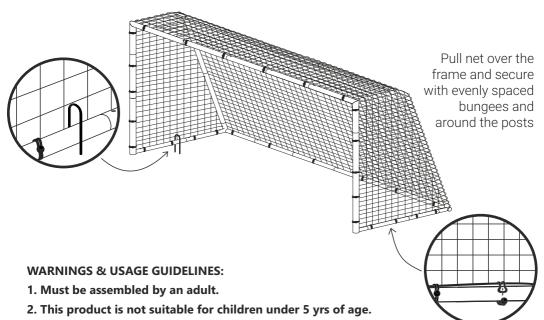
FRAME ASSEMBLY



STEP 3

STEP 4

NET ATTACHMENT BUNGEES & GROUND PEGS



- 3. Only use on a flat surface.
- 4. Check the product is fully assembled before use.
- 5. Always exercise caution when moving the product.
- 6. Ensure the product is secured to the ground with the provided U-pegs before use.
- 7. If using on hard surfaces, anchor with sandbags or goal weights (sold separately).
- 8. Do not climb or hang on the product.
- 9. Regularly check the goal for wear and tear. Stop using if any part of it breaks. Failure to do so may result in injury.
- 10. Not suitable for use in high winds.

1YR PARTS WARRANTY AS STANDARD:

Warranty covers manufacturing defects and workmanship, but excludes nets, bungees, weather wear (e.g rust / rot) and general wear and tear. Please note, non-compliance with the above Warnings & Guidelines will invalidate your warranty. Register your warranty within 15 days of purchase & see full warranty terms at:

Warranty.QuickPlaySport.com or scan this code:

