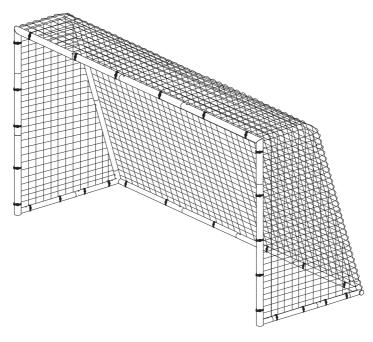
# **QUICKPLAY GS GOAL SERIES**INSTRUCTIONS

**GOAL SIZES: 12X6FT & 3X2M** 

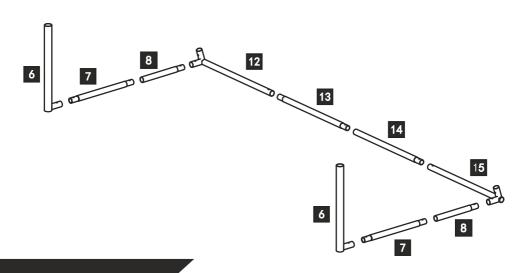




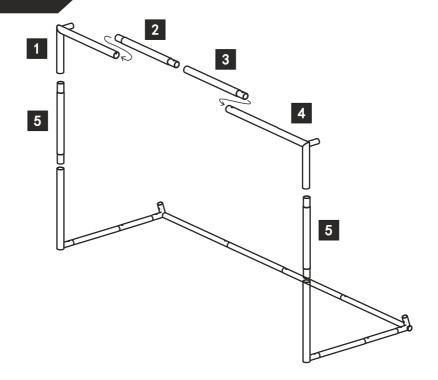
please contact us instead: support@quickplaysport.com

# STEP 1

## **FRAME ASSEMBLY**

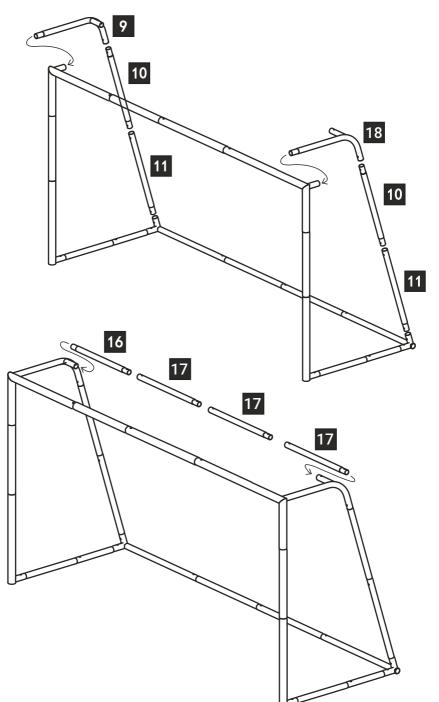


# STEP 2



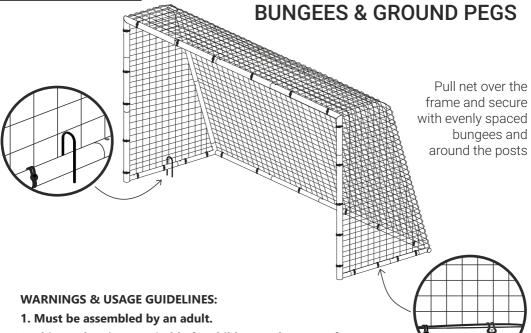
## STEP 3

## **FRAME ASSEMBLY**



#### STEP 4

#### **NET ATTACHMENT**



- 2. This product is not suitable for children under 5 yrs of age.
- 3. Only use on a flat surface.
- 4. Check the product is fully assembled before use.
- 5. Always exercise caution when moving the product.
- 6. Ensure the product is secured to the ground with the provided U-pegs before use.
- 7. If using on hard surfaces, anchor with sandbags or goal weights (sold separately).
- 8. Do not climb or hang on the product.
- 9. Regularly check the goal for wear and tear. Stop using if any part of it breaks. Failure to do so may result in injury.
- 10. Not suitable for use in high winds.

#### **1YR PARTS WARRANTY AS STANDARD:**

Warranty covers manufacturing defects and workmanship, but excludes nets, bungees, weather wear (e.g rust / rot) and general wear and tear. Please note, non-compliance with the above Warnings & Guidelines will invalidate your warranty. Register your warranty within 15 days of purchase & see full warranty terms at:

#### Warranty.QuickPlaySport.com

or scan this code: